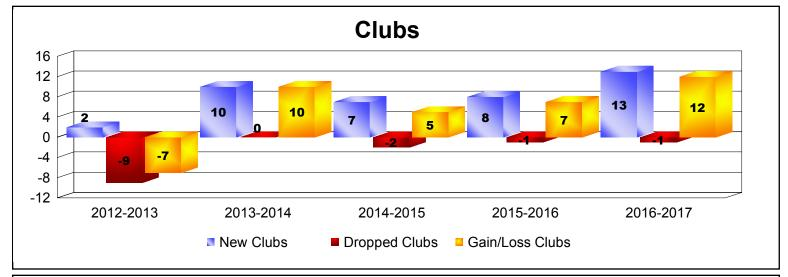
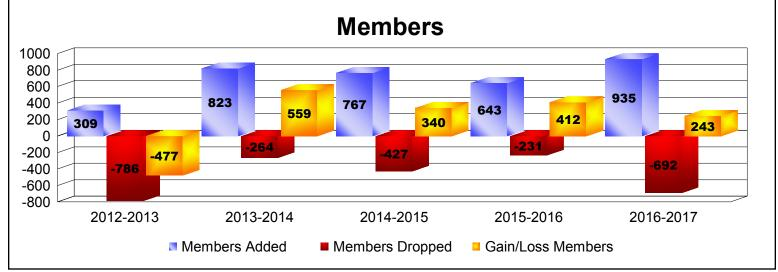
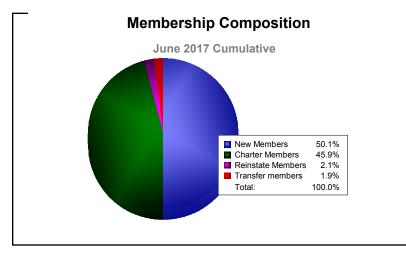
District 385

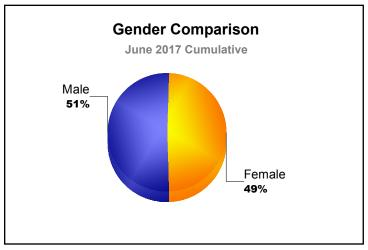
As of June 2017 Cumulative

Year	New Clubs	Dropped Clubs	Gain/ Loss Clubs	New Members	Charter Members	Reinstate Members	Transfer Members	Total Member Added	Total Members Dropped	Gain/ Loss Members
2012-2013	2	-9	-7	145	70	86	8	309	-786	-477
2013-2014	10	0	10	472	319	16	16	823	-264	559
2014-2015	7	-2	5	464	284	7	12	767	-427	340
2015-2016	8	-1	7	361	253	13	16	643	-231	412
2016-2017	13	-1	12	468	429	20	18	935	-692	243
Average	8	-3	5	382	271	28	14	695	-480	215









MBR0065 Page 1 of 1 7/21/2017 12:51:16PM